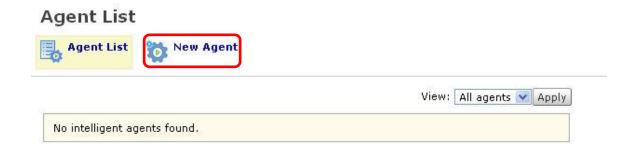
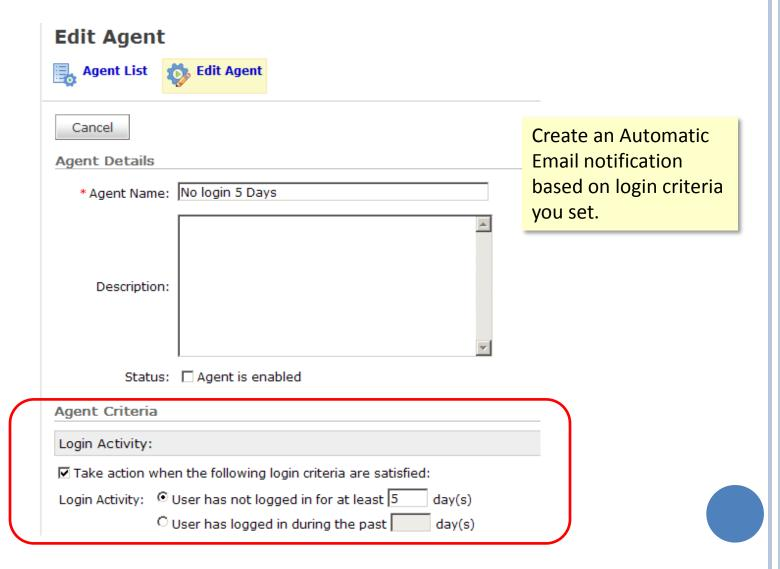
INTELLIGENT AGENTS TOOL

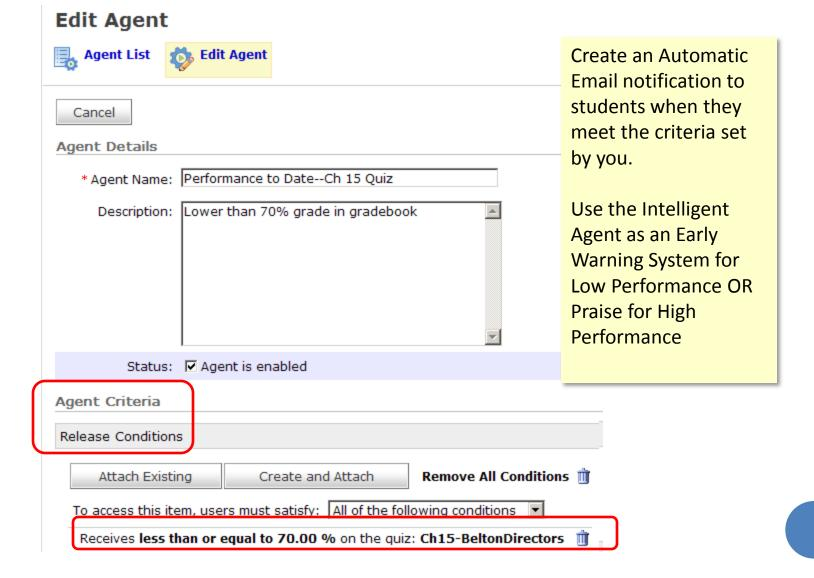
- Intelligent Agents can assist the instructor and students as an early warning notification or as a positive feedback notification for outstanding performance
- The tool is available from Edit Course >> Intelligent Agents
- The instructor sets up the agents with criteria and customized e-mail messages



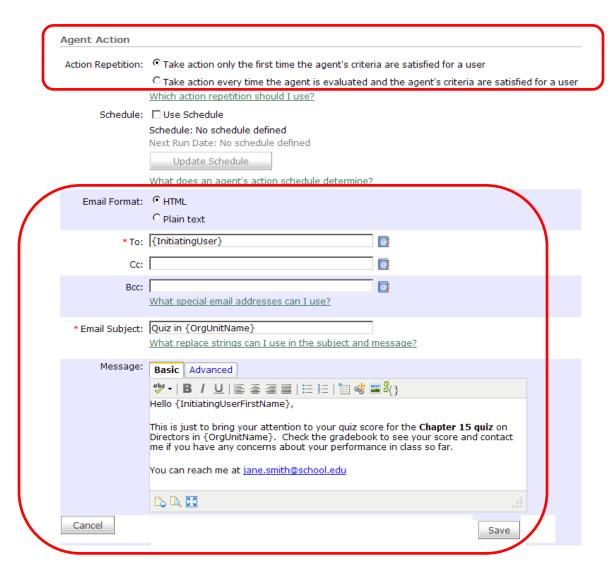
INTELLIGENT AGENT BASED ON LOGIN CRITERIA



INTELLIGENT AGENT — BASED ON RELEASE CONDITION



INTELLIGENT AGENT PERSONALIZED MESSAGE TO STUDENT



Create a customized message to students who meet the criteria you set.

You can include Replace Strings in the message body, including First Name, Title of Course, etc. See the next page for more information on Replace Strings

If you, the instructor, add your own email address to the cc: or bc: field, you will get a copy of each message sent to each student and therefore know who the message was sent to.

You will receive a message when the agent runs and whether action was taken (messages sent to students). If no students meet the criteria, no students will be sent a messages.

REPLACE STRINGS

Replace String to use in the To: field of your email message

{InitiatingUser}

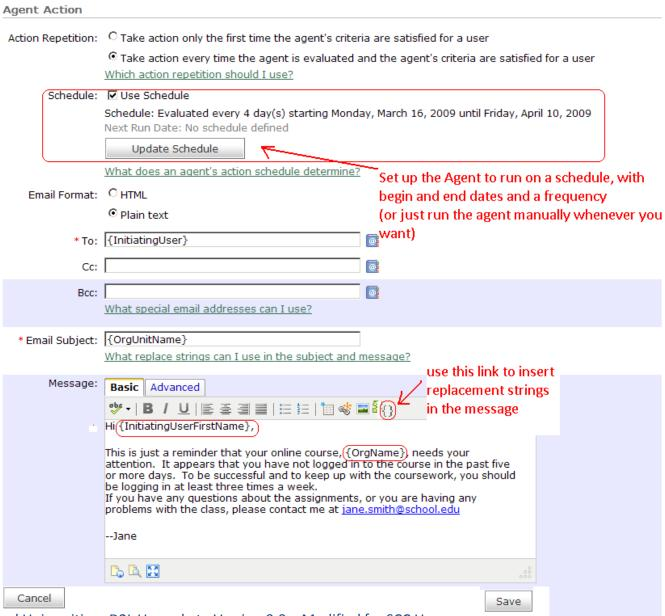
What replace strings can I use in the subject and message?

The following are replace strings you can use in the subject line and the message (email body).

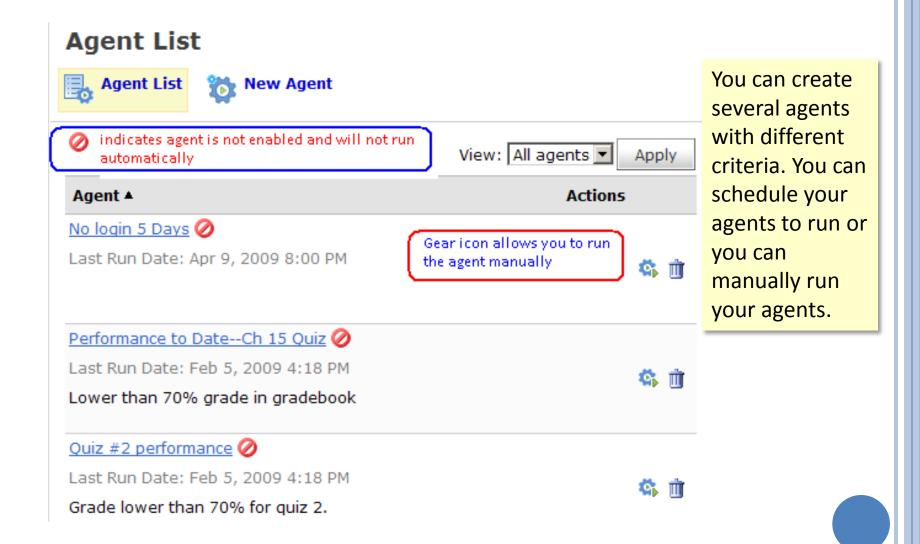
{OrgName} - The name of the organization.
{OrgUnitCode} - The code for the org unit.
{OrgUnitName} - The name of the org unit.
{OrgUnitStartDate} - The start date specified for the org unit.
{OrgUnitEndDate} - The end date specified for the org unit.
{InitiatingUserFirstName} - The first name of the initiating user.
{InitiatingUserLastName} - The last name of the initiating user.
{InitiatingUserUserName} - The username of the initiating user.
{InitiatingUserOrgDefinedId} - The Org Defined ID of the initiating user.
{LoginPath} - The address of the login path for the site.

INTELLIGENT AGENT

Personalized Message with Replace Strings



INTELLIGENT AGENT - AGENT LIST



INTELLIGENT AGENT MESSAGES TO INSTRUCTORS

After an agent runs, the instructor receives an email message that confirms the agent ran, and indicates whether action was taken. The "action" the agent takes is sending email messages to students who met the criteria. If no students met the criteria, Action Taken would be "No". Example of a Message:

The following agent has finished running:

Org Unit: May2010V9TestCourse - May 2010 Version 9 Test Course

Agent: No Login

Request Submitted: Thursday, May 27, 2010, 8:04:18 AM

Agent Completed: Thursday, May 27, 2010, 8:04:20 AM

Action Taken: Yes

INTELLIGENT AGENTS—E-MAIL MESSAGES TO STUDENTS

- The instructor does not know which students received the message, only that the agent was run and action was taken
- If instructor wants to know which students receive the message, instructor can put his/her own email address in the cc: or bc: field of the email message
- The instructor will receive a copy of each message that the agent generates for each student
- o That can be a lot of messages, but it is the only way to get that information
- A feature request has been submitted to D2L to provide the instructor with the list of students who received the message in a single e-mail to the instructor



RESOURCES FOR D2L VERSION 9.0

- D2L Community Site
 - http://community.desire2learn.com
 - Must be a member—use Enrollment link at the site*
 - Searchable Online Help (can bookmark help topics)
 - Webinar Recordings
 - News—Subscribe to The Horizon newsletter
 - Discussions with D2L Users Worldwide

* D2L will verify that you are a faculty or staff member at a client institution and will contact you with a username to enter the Community, usually within 48 hours of your request.